2025/09/13 04:23 1/3 SEQv4+ ENC-PLATE

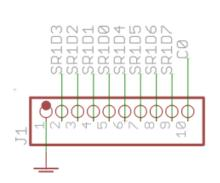
# **SEQv4+ ENC-PLATE**

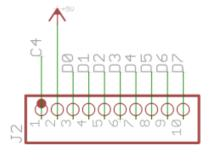
Eight encoders with switch functions connect to the SRIO chain on the le MEC board below. The PCB also holds Matias switches.

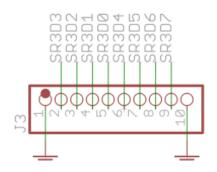
Note that two sets are required for a SEQv4+ build.

## **Schematic**

The encoders are directly connected through the headers to DIN pins in the stacked PCB. The switches are connected to the matrix through diodes.







Part	DIN SR	DIN pins/column	Cathode row
EN1	1	0,1	_
EN2	1	2,3	_
EN3	1	4,5	_
EN4	1	6,7	_
EN5	3	0,1	_
EN6	3	2,3	_
EN7	3	4,5	_
EN8	3	6,7	_
SW1	2	D0	C0
SW2	2	D1	C0
SW3	2	D2	C0
SW4	2	D3	C0
SW5	2	D4	C1
SW6	2	D5	C1
SW7	2	D6	C1
SW8	2	D7	C1

### **BOM**

Note: two sets are required per SEQv4+!

Туре	Qty	Value	Package	Parts	Mouser	Reichelt	Conrad	Other	Notes
Diod	es					!			
	8	1N4148	THT						
Enco	ders		•						
	8	STEC12				STEC12E08			
Head	lers	:	•		•		•		
	3	1*10	through-board	MDF7-10S-2.54DSA(55)					
Hard	ware	9	•						
	2	M2 washer	3mm?						
	9	M3 washer	3mm?						
	8	knobs	TBD						

#### **Versions**

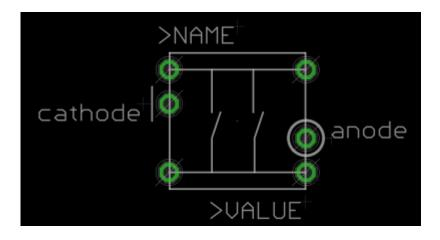
v1.0: first release.

# **Assembly**

Start with the SMT parts (caps, ICs and RN), then the resistors and diodes with correct polarity. Headers, switches (read below first!), encoder, caps and knobs.

**Important**: insert the LEDs into the switches before soldering them! It's quite hard to bend the legs once the switches are in place. The LED legs should not interfere with the switch action; i.e. the button should be pressed and released without getting caught on the legs.

Ensure that when the switch is soldered in, the LED is correctly polarised. Round part (anode) of the LED to the circled pin; flat part (cathode) to the line:



#### License

Currently the design is © 2017 antilog devices with all rights reserved; all documentation is CC BY-

http://wiki.midibox.org/ Printed on 2025/09/13 04:23

2025/09/13 04:23 3/3 SEQv4+ ENC-PLATE

NC-SA 3.0.

From:

http://wiki.midibox.org/ - MIDIbox

Permanent link:

http://wiki.midibox.org/doku.php?id=seqv4plus\_enc-plate&rev=1505244837

Last update: 2017/09/12 19:33

